## 2010-2011 GMT Reports for District (or Undistricted) District 11 E1

-8

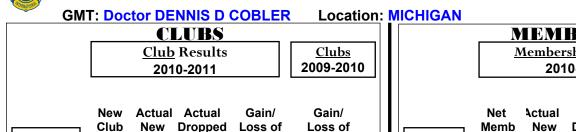
-12

-16

-20


Jul/Aug/Sep

Current Year




Month	New Club <u>Goal</u>		Actual Dropped <u>Clubs</u>	Gain/ Loss of <u>Clubs</u>	Gain/ Loss of <u>Clubs</u>
Jul/Aug/Sep	0	0	0	0	0
Oct/Nov/Dec	0	0	0	0	0
Jan/Feb/Mar	1	0	0	0	0
Totals	1	0	0	0	0

# Club Results 2010-2011 Goal, New, Dropped, Gain/Loss 1 0.8 0.6 0.4 0.2 0 Jul/Aug/Sep Oct/Nov/Dec Jan/Feb/Mar Goal Actual Dropped Gain Loss

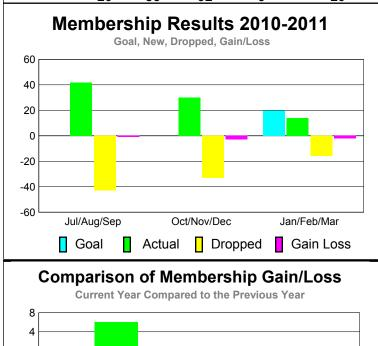


## YTD Status Quo Clubs 2010-2011



<u>MEMBERSHIP</u>								
	<u>N</u>	<u> Aember</u>	<u>Membership</u>					
		201	2009-2010					
	Net	Actual	Actual	Gain/	Gain/			
75.3	Memb	New	Dropped	Loss of	Loss of			
Month	<u>Goal</u>	<u>Memb</u>	<u>Memb</u>	<u>Memb</u>	<u>Memb</u>			
Jul/Aug/Sep	0	42	-43	-1	6			
Oct/Nov/Dec	0	30	-33	-3	-18			
Jan/Feb/Mar	20	14	-16	-2	-8			
Totals	20	86	-92	-6	-20			

GMT CA: 1



# **Gender Comparison 2010-2011**

Oct/Nov/Dec

Jan/Feb/Mar

Previous Year

